## LSU SYSTEM Deposit and Collateral Report For the Quarter Ended December 31, 2014

Deposits Requiring Posting of Collateral:		5	mand Deposit Sweep/MMA Repurchase	С	ertificates of Deposit	i	otal Deposits n Financial Institutions	Collateral (1)
LSU A & M and LSUHSC New Orleans								
Chase - LSU, Health Plan Premium		\$	46,891,428			\$	46,891,428	\$ 74,251,455
Capital One CCD Program - LSU				\$	8,000,000		8,000,000	18,182,126
Chase-HSCNO			20,266,864		18,600		20,285,464	28,106,712
Capital One - LSU-A			3,510,109				3,510,109	8,109,411
St. Landry Bank - LSU-E			681,547				681,547	500,658
·	Total	\$	71,349,948	\$	8,018,600	\$	79,368,548	\$ 129,150,362
LSUHSC Shreveport								
US Bank		\$	8,097			\$	8,097	\$ 250,000
Raymond James			1,577,498				1,577,498	-
Regions Bank-EA Conway			2,703,079				2,703,079	2,752,140
Regions Bank-Huey P Long			3,382,338				3,382,338	3,444,985
Regions Bank-Shreveport			64,653,980				64,653,980	70,627,431
Regions Bank-Shreveport Endowment Fds			2,599,323				2,599,323	-
·	Total	\$	74,924,315	\$	-	\$	74,924,315	\$ 77,074,556
LSU HCSD								
JP Morgan Chase (HCSD) & Capital One (WSTMC)		\$	99,419,575			\$	99,419,575	not required
J. P. Morgan Chase (MCLNO Trust Fund)			5,140,703				5,140,703	\$ 5,111,575
Capital One (MCLNO Trust Fund)			2,380,221				2,380,221	2,156,322
	Total	\$	106,940,499			\$	106,940,499	\$ 7,267,897
LSU - Shreveport								
Campus Federal Credit Union				\$	100,000	\$	100,000	\$ 250,000
Capital One (Hibernia National Bank)			2,044,387				2,044,387	6,999,893
	Total	\$	2,044,387	\$	100,000	\$	2,144,387	\$ 7,249,893
Total Requiring Collateral		\$	255,259,149	\$	8,118,600	\$	263,377,749	\$ 220,742,708
Deposits In Trust or Federal Obligations Not Requ	uiring Co	llate	ral					
Federated Money Markets	y Oc	\$	82,744,528			\$	82,744,528	
Federated Funds-Treas. Oblig. (2)		Ψ	51,373			Ψ	51,373	
1 oddiatod i dildo 110do. Oblig. (2)	Total	\$	82,795,901	\$		\$	82,795,901	
T-1-11	Deposits		338,055,050		8,118,600	\$	346,173,650	

 <sup>(1)</sup> Collateral amounts include FDIC coverage of \$250,000 on Demand Deposits, \$250,000 on CD's and \$250,000 by the National Credit Union Share Insurance Fund on deposits with Campus Federal Credit Union.
 (2) One Group & Federated Funds are no-load, open ended mutual funds investing is U.S. Treasury obligations.

### LSU System Investment Summary For the Quarter Ended December 31, 2014

	For the Quarter Ended December 31, 2014										
	As of 7/1/2014		/30/2014		/31/2014		31/2015	As of 06/30/2015			
Fund Description	Value	Cost	Market Value	Cost	Market Value	Cost	Market Value	Cost	Market Value		
Current Funds	<b>#055.004.440</b>	0000 440 000	0000 440 000	#0.4.4.000 <b>7</b> 00	MO 4 4 000 700	40			1 00		
Cash/Sweeps Money Market Accounts/Repos (A)	\$255,081,416 \$275,903	\$238,148,609 \$795,078	\$238,148,609 \$795,078	\$244,809,732 \$6,961,703	\$244,809,732 \$6,961,703	\$0 \$0	\$0 \$0	\$0 \$0	\$0 \$0		
Certificates of Deposit	\$12,100,000	\$8,100,000	\$8,100,000	\$8,100,000	\$8,100,000	\$0 \$0	\$0 \$0	\$0 \$0	\$0 \$0		
CMO's	\$4,397,354	\$3,812,071	\$3,931,562	\$3,379,427	\$3,463,838	\$0 \$0	\$0 \$0	\$0 \$0	\$0		
Agency Securities (B)	\$158,851,455	\$185,722,415	\$185,518,960	\$171,746,653	\$173,716,389	\$0 \$0	\$0 \$0	\$0 \$0	\$0 \$0 \$0 \$0 \$0 \$0		
Mortgaged Backed Securities	\$24,290,792	\$25,402,855	\$25,715,176	\$26,907,513	\$27,387,527	\$0	\$0	\$0 \$0	\$0		
Equity Securities (C)	\$63	\$0	\$82,308	\$0	\$82,875	\$0	\$0	\$0	\$0		
Bond Mutual Funds	\$44,587,216	\$46,697,531	\$43,315,615	\$46,697,531	\$43,292,425	\$0	\$0	\$0	\$0		
Municipal Bonds (E)	\$44,260,206	\$46,586,756	\$44,284,729	\$48,350,607	\$46,854,360	\$0	\$0	\$0	\$0		
Corporate Bonds (D)	\$150,982,057	\$167,247,843	\$168,853,093	\$164,489,438	\$165,791,287	\$0	\$0	\$0	\$0		
US Gov Related Securities	\$0	\$0	\$0	\$0	\$0	\$0	\$0	\$0	\$0		
Total	\$703,768,087	\$733,452,272	\$729,662,560	\$727,411,667	\$726,482,016	\$0	\$0	\$0	\$0		
Endowment Funds											
Cash/Sweeps	\$2,643,389	\$2,647,306	\$2,647,306	\$2,650,656	\$2,650,656	\$0	\$0	\$0	\$0		
Money Market Accounts/Repos (A)	\$48,094	\$232,322	\$232,322	\$191,935	\$191,935	\$0	\$0	\$0	\$0		
Certificates of Deposit	\$18,600	\$18,600	\$18,600	\$18,600	\$18,600	\$0	\$0	\$0	\$0 \$0 \$0 \$0 \$0 \$0		
Agency Securities (B)	\$9,167,668	\$8,138,160	\$8,153,670	\$8,716,494	\$8,780,188	\$0	\$0	\$0	\$0		
Equity Securities (C)	\$10,027,207	\$6,591,396	\$9,994,604	\$6,591,396	\$10,411,134	\$0	\$0	\$0	\$0		
Mutual Funds	\$56,394,208	\$53,056,172	\$55,530,957	\$53,256,516	\$55,972,851	\$0	\$0	\$0	\$0		
Corporate Bonds (D)	6,373,365	\$7,063,835	\$7,320,340	\$7,063,835	\$7,310,390		-	\$0	\$0		
Total	\$84,672,531	\$77,747,791	\$83,897,799	\$78,489,432	\$85,335,754	\$0	\$0	\$0	\$0		
Other Funds											
Cash/Sweeps	\$7,472,995	\$7,667,764	\$7,667,764	\$7,798,761	\$7,798,761	\$0	\$0	\$0	\$0		
Money Market Accounts/Repos (A)	\$77,691,185	\$62,531,824	\$62,531,824	\$75,590,890	\$75,590,890	\$0	\$0	\$0	\$0 \$0		
Treasury Notes	\$51,852,207	\$39,098,113	\$39,120,088	\$26,804,650	\$26,818,923	\$0	\$0	\$0	\$0		
Agency Securities (B)	\$21,366,224	\$21,153,983	\$21,390,885	\$21,153,983	\$21,499,389	\$0	\$0	\$0	\$0		
Equity Securities (C)	\$499,373	\$0	\$466,488	\$0	\$458,552	\$0	\$0	\$0	\$0 \$0		
US Gov Related Securities	\$63,308	\$56,307	\$56,307	\$51,373	\$51,373	\$0	\$0	\$0			
Total	\$158,945,292	\$130,507,991	\$131,233,356	\$131,399,657	\$132,217,888	\$0	\$0	\$0	\$0		
Grand Total	\$947,385,910	\$941,708,054	\$944,793,715	\$937,300,756	\$944,035,658	\$0	\$0	\$0	\$0		
Deposits in Financial Institutions											
Total Cash/Sweeps/MMA/Repos	\$343,212,982	\$312,022,903	\$312,022,903	\$338,003,677	\$338,003,677	\$2	\$2	\$0	\$0		
Total Certificates of Deposit	\$12,118,600	\$8,118,600	\$8,118,600	\$8,118,600	\$8,118,600	\$0	\$0	\$0	\$0		
US Gov Related Securities	\$63,308	\$56,307	\$56,307	\$51,373	\$51,373	\$0	\$0	\$0	\$0		
Total Deposits	\$355,394,890	\$320,197,810	\$320,197,810	\$346,173,650	\$346,173,650	\$2	\$2	\$0	\$0		
Other Investments	<b>#</b> 00 <b>7</b> 00 000	<b>¢</b> E0 007 007	<b>\$50,007,540</b>	<b>COO 770 740</b>	<b>#</b> 00 040 000	¢0	¢o.	r.o.	<b></b>		
Treasury Notes	\$60,793,832	\$50,037,227	\$50,037,518	\$32,773,713	\$32,840,803	\$0	\$0	\$0	\$0		
CMO's Agency Securities (B)	\$4,397,354 \$189,385,347	\$3,812,071 \$215,014,558	\$3,931,562 \$215,063,515	\$3,379,427 \$201,617,130	\$3,463,838 \$203,995,966	\$0 \$0	\$0 \$0	\$0 \$0	\$0 \$0		
Mortgaged Backed Securities	\$24,290,792	\$25,402,855	\$25,715,176	\$26,907,513	\$27,387,527	\$0 \$0	\$0	\$0 \$0	φ0 \$0		
Equity Securities (C)	\$10,526,643	\$6,591,396	\$10,543,400	\$6,591,396	\$10,952,561	\$0 \$0	\$0	\$0 \$0	φ0 \$0		
Bond Mutual Funds	\$44,587,216	\$46,697,531	\$43,315,615	\$46,697,531	\$43,292,425	\$0 \$0	\$0 \$0	\$0 \$0	\$0		
Mutual Funds	\$56,394,208	\$53,056,172	\$55,530,957	\$101,607,123	\$102,827,211	\$0	\$0	\$0	\$0		
Municipal Bonds (E)	\$44,260,206	\$46,586,756	\$44,284,729	\$48,350,607	\$46,854,360	\$0	\$0	\$0	\$0 \$0 \$0 \$0 \$0		
Corporate Bonds (D)	\$157,355,422	\$174,311,678	\$176,173,433	\$171,553,273	\$173,101,677	\$0	\$0	\$0	\$0		
Total Other	\$591,991,020	\$621,510,244	\$624,595,905	\$639,477,713	\$644,716,368	\$0	\$0	\$0	\$0		
Grand Total	\$947,385,910	\$941,708,054	\$944,793,715	\$985,651,363	\$990,890,018	\$2	\$2	\$0	\$0		
LSU and Related Campuses											
Current Funds											
Cash/Sweeps	\$69,854,093	\$60,064,286	\$60,064,286	\$71,349,948	\$71,349,948						
Money Market Accounts/Repos (A)	\$265,852	\$785,018	\$785,018	6,951,634	6,951,634						
Certificates of Deposit	\$12,000,000	\$8,000,000	\$8,000,000	8,000,000	8,000,000						
Treasury Notes	\$5,952,180	\$7,947,969	\$7,935,320	5,969,063	6,021,880						
CMO's	\$4,397,354	\$3,812,071	\$3,931,562	3,379,427	3,463,838						
Agency Securities (B)	\$141,403,590	\$177,723,642	\$177,666,575	158,620,667	160,639,379						
Mortgaged Backed Securities	\$24,290,792	\$22,862,624	\$23,166,153	22,421,222	22,908,244						
Equity Securities (C) Bond Mutual Funds	\$63 \$44.587.216	\$0 \$46 607 531	\$82,308 \$43,315,615	46 607 504	82,875 43,202,425						
Bond Mutual Funds Municipal Bonds (E)	\$44,587,216 \$43,290,244	\$46,697,531 \$45,598,524	\$43,315,615 \$43,314,546	46,697,531 45,546,081	43,292,425 44,066,827				1		
Corporate Bonds (D)	\$43,290,244 \$146,096,367	\$45,598,524 \$157,929,049	\$43,314,546 \$159,609,600	154,456,363	155,844,196						
Total	\$492,137,751	\$531,420,714	\$527,870,983	\$523,391,936	\$522,621,246	\$0	\$0	\$0	\$0		
	Ψ-102,101,101	ψ001,720,714	Ψ021,010,303	Ψ020,001,000	Ψ022,021,240	<b>40</b>		, ,			
Endowment Funds											
Money Market Accounts/Repos (A)	\$48,094	\$232,322	\$232,322	191,935	191,935						
Certificates of Deposit	\$18,600	\$18,600	\$18,600	18,600	18,600						
Agency Securities (B)	\$9,167,668	\$8,138,160		8,716,494	8,780,188						
Equity Securities (C)	\$10,015,161	\$6,583,746		6,583,746	10,398,018				1		
Corporate Bonds (D)	\$6,373,365	\$7,063,835	\$7,320,340	7,063,835	7,310,390						
Total	\$25,622,888	\$22,036,663	\$25,708,259	\$22,574,610	\$26,699,131	\$0	\$0	\$0	\$0		
Other Funds			, , , , , ,	, ,		,		•	1		
Money Market Accounts/Repos (A)	\$69,299,252	\$54,129,726	\$54,129,726	67,180,317	67,180,317				1		
Treasury Notes	\$51,852,207	\$39,098,113	\$39,120,088	26,804,650	26,818,923						
Agency Securities (B)	\$21,366,224	\$21,153,983	\$21,390,885	21,153,983	21,499,389						
Total	\$142,517,683	\$114,381,822	\$114,640,699	\$115,138,950	\$115,498,629	\$0	\$0	\$0	\$0		
Grand Total	\$660,278,322	\$667,839,199	\$668,219,941	\$661,105,496	\$664,819,006	\$0	\$0	\$0	\$0		
	, ,	, . , . ,	, , , , , , , , , , , , , , , , , , , ,	, ,	, , ,		Ψ*	70			

#### LSU System Investment Summary For the Quarter Ended December 31, 2014

For the Quarter Ended December 31, 2014											
	As of 7/1/2014	As of 9/		As of 12		As of 3/		As of 06/30/2015			
Fund Description	Value	Cost	Market Value	Cost	Market Value	Cost	Market Value	Cost	Market Value		
LSUHSC Shreveport											
Current Funds											
Cash/Sweeps S.	\$76,506,844	\$69,267,534	\$69,267,534	\$66,239,575	\$66,239,575						
Cash/Sweeps C.	\$2,698,625	\$4,884,656	\$4,884,656	\$2,703,079	\$2,703,079						
Cash/Sweeps H.	\$7,537,281	\$5,714,259	\$5,714,259	\$3,382,338	\$3,382,338						
Cash/Sweeps	\$86,742,750	\$79,866,449	\$79,866,449	\$72,324,992	\$72,324,992	\$0	\$0	\$0	\$0		
Treasury Notes	\$2,989,445	\$2,991,145	\$2,982,110	\$0	\$0						
Agency Securities (B)	\$17,447,865	\$7,998,773	\$7,852,385	\$13,125,986	\$13,077,010						
Mortgaged Backed Securities	\$0	\$2,540,231	\$2,549,023	\$4,486,291	\$4,479,283						
Municipal Bonds (E)	\$969,962	\$988,232	\$970,183	\$2,804,526	\$2,787,533						
Corporate Bonds (D)	\$4,885,690	\$9,318,794	\$9,243,493	\$10,033,075	\$9,947,091						
Total	\$113,035,712	\$103,703,624	\$103,463,643	\$102,774,870	\$102,615,909	\$0	\$0	\$0	\$0		
Endowment Funds											
Cash/Sweeps	\$2,592,560	\$2,595,973	\$2,595,973	\$2,599,323	\$2,599,323						
Equity Securities (C)	\$12,046	\$7,650	\$11,277	\$7,650	\$13,116						
Mutual Funds	\$56,394,208	\$53,056,172	\$55,530,957	\$53,256,516	\$55,972,851						
Total	\$58,998,814	\$55,659,795	\$58,138,207	\$55,863,489	\$58,585,290	\$0	\$0	\$0	\$0		
Other Funds											
Total	\$0	\$0	\$0	\$0	\$0	\$0	\$0	\$0	\$0		
Grand Total	\$172,034,526	\$159,363,419	\$161,601,850	\$158,638,359	\$161,201,199	\$0	\$0	\$0	\$0		
LSU HCSD											
Current Funds											
Cash/Sweeps	\$97,080,549	\$95,277,300	\$95,277,300	\$99,419,575	\$99,419,575						
Total	\$97,080,549	\$95,277,300	\$95,277,300	\$99,419,575	\$99,419,575	\$0	\$0	\$0	\$0		
Endowment Funds											
Total	\$0	\$0	\$0	\$0	\$0	\$0	\$0	\$0	\$0		
Total	\$0	φu	\$0	φu	φu	<b>\$</b> 0	<b>\$</b> 0	\$0	\$0		
Other Funds											
Cash/Sweeps	\$7,197,883	\$7,389,927	\$7,389,927	\$7,520,924	\$7,520,924						
Money Market Accounts/Repos (A)	\$8,391,933	\$8,402,098	\$8,402,098	\$8,410,573	\$8,410,573						
Equity Securities (C)	\$499,373		\$466,488		\$458,552						
US Gov Related Securities	\$63,308	\$56,307	\$56,307	\$51,373	\$51,373						
Total	\$16,152,497	\$15,848,332	\$16,314,820	\$15,982,870	\$16,441,422	\$0	\$0	\$0	\$0		
Grand Total	\$113,233,046	\$111,125,632	\$111,592,120	\$115,402,445	\$115,860,997	\$0	\$0	\$0	\$0		
LSU - Shreveport											
Current Funds *											
Cash/Sweeps	\$1,404,024	\$2,940,574	\$2,940,574	\$1,715,217	\$1,715,217						
Money Market Accounts/Repos (A)	\$10,051	\$10,060	\$10,060	\$10,069	\$10,069						
Certificates of Deposit	\$100,000	\$100,000	\$100,000	\$100,000	\$100,000						
Total	\$1,514,075	\$3,050,634	\$3,050,634	\$1,825,286	\$1,825,286	\$0	\$0	\$0	\$0		
Endowment Funds											
Cash/Sweeps	\$50,829	\$51,333	\$51,333	\$51,333	\$51,333						
Total	\$50,829	\$51,333	\$51,333	\$51,333	\$51,333	\$0	\$0	\$0	\$0		
Other Funds											
	¢075.440	¢077 007	¢077.007	<b>6077 007</b>	¢077.007						
Cash/Sweeps Total	\$275,112 <b>\$275,112</b>	\$277,837 <b>\$277,837</b>	\$277,837 <b>\$277,837</b>	\$277,837 <b>\$277,837</b>	\$277,837 <b>\$277,837</b>	\$0	\$0	\$0	\$0		
Grand Total	\$275,112 \$1,840,016	\$3,379,804	\$3,379,804	\$2,154,456	\$2,154,456	\$0 \$0	\$0	\$0 \$0	\$0 \$0		
	<b>\$.,040,010</b>	\$5,070,004	\$5,010,004	<del>+</del> 2,104,400	<del>+=</del> ,10-1,-100	- 40	***	40	•		
System Total	\$947,385,910	\$941,708,054	\$944,793,715	\$937,300,756	\$944,035,658	\$0	\$0	\$0	\$0		

<sup>\*</sup> LSUS has deposited \$1,221,942 with LSU Baton Rouge Campus for investment purposes

- BENCHMARK NOTES (Example Only)

  (A) Benchmarked against 90 day T-Bil

  (B) Benchmarked against Barclay's US Agg Bond TR USC

  (C) US equities benchmarked against Russell 3000 and international against MSCI emerging market

  (D) Benchmarked against XYZ

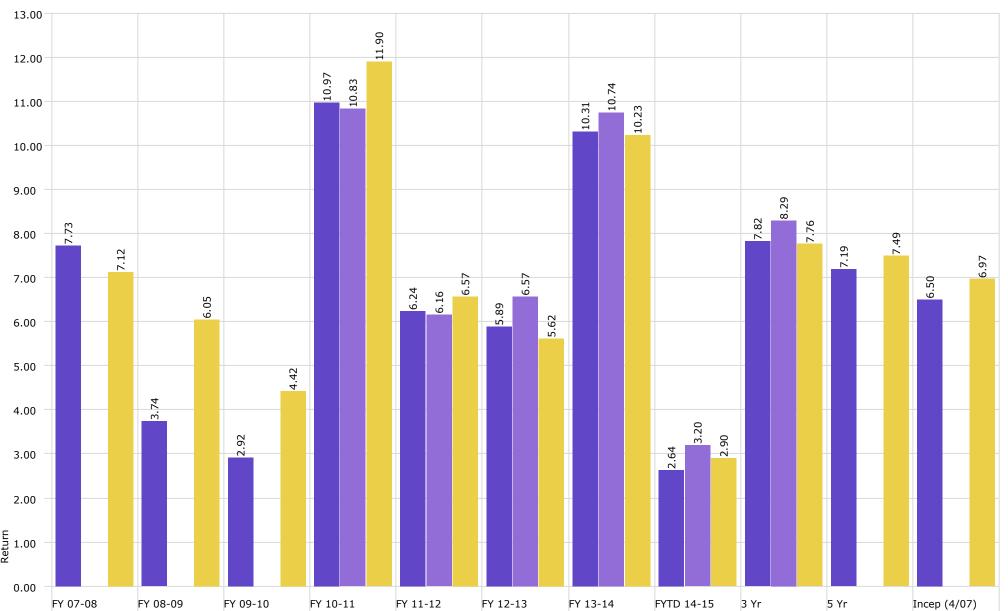
  (E) Benchmarked against XYZ

Disclaimer: Pursuant to PM-9, corporate bonds/notes only available for investment beginning 7-1-2011 Louisiana law provides for restrictions on maturity and allocation and may effect benchmark comparisons

University Endowed Benchmark



## Investment Management Program Endowed Accounts Total Return

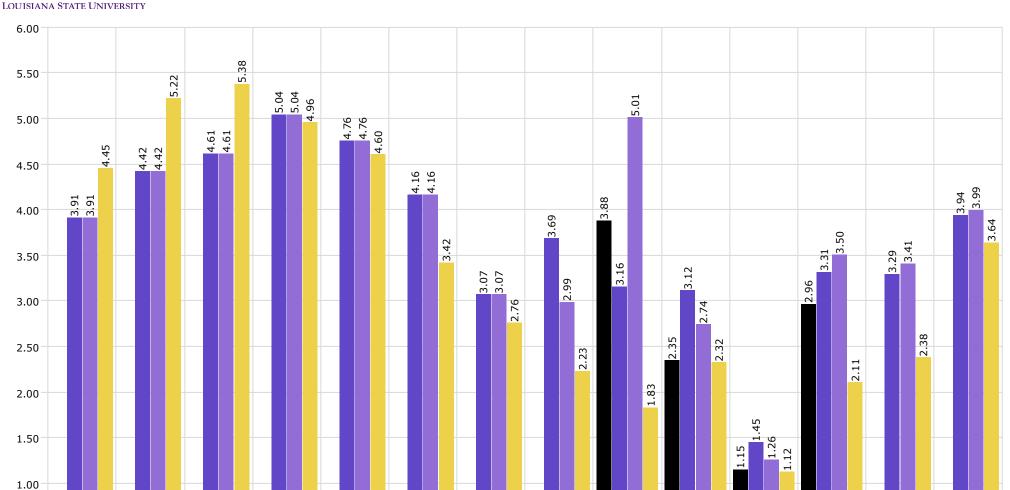


University Osher Endowment

University Endowment



# Investment Management Program Non Endowed Account (ex CDs) Realized Yield





FY 09-10

FY 10-11

FY 11-12

FY 12-13

FY 13-14

FYTD 14-15 3 Yr

5 Yr

Incep (7/04)

FY 08-09

Barclays US Agg Bond Yld USD

FY 05-06

FY 06-07

FY 07-08

Source: Morningstar Direct

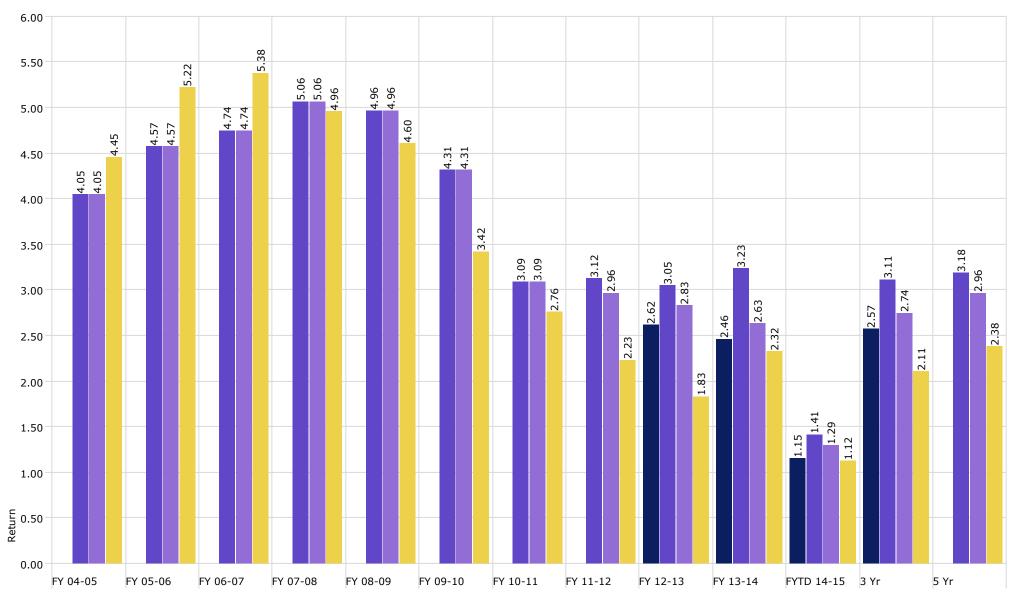
FY 04-05

Return 05.0

0.00



#### **Investment Management Program** Non Endowed Account (ex CDs) **Coupon Yield**



University NAP Cpn Yld

University HAP Cpn Yld

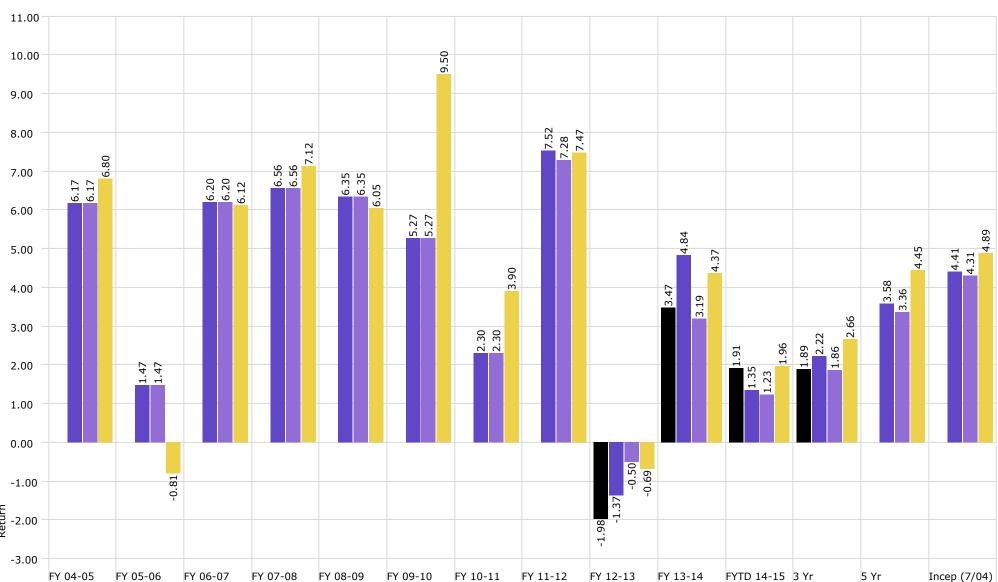
Barclays US Agg Bond Yld USD

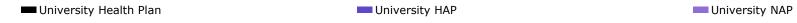
University Health Plan Cpn Yld

Source: Morningstar Direct



# Investment Management Program Non Endowed Account (ex CDs) Total Return





Barclays US Agg Bond TR USD

Source: Morningstar Direct