LSU

MONTHLY BUSINESS MANAGERS' MEETING

"MANAGING YOUR RISK"

Tuesday, April 5, 2011

9:30 am - 11:00 am

225 Peabody Hall

Presented by Risk Management

Managing Your Risk

Fran Guerin, Administrative Manager
Colorado Robertson
Office of Risk Management

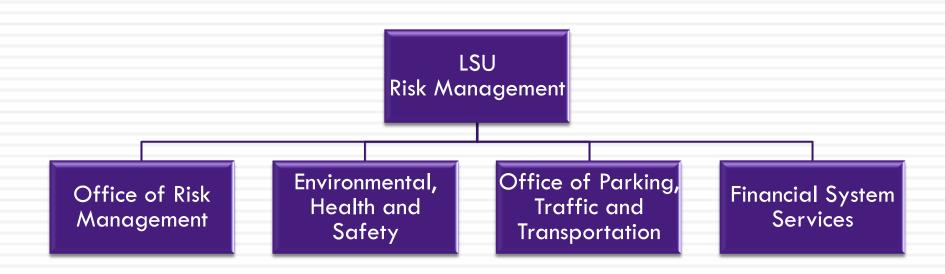
Topics

- >Our Mission
- >What is Risk Management?
- > Enterprise Risk Management
- >Insurance
- > Workers' Compensation

Mission of Risk Management

The mission of Risk Management is to protect people, property, the environment, financial, and other resources in support of the University's teaching, outreach, research, and student services.

LSU Risk Management



What is Risk Management?

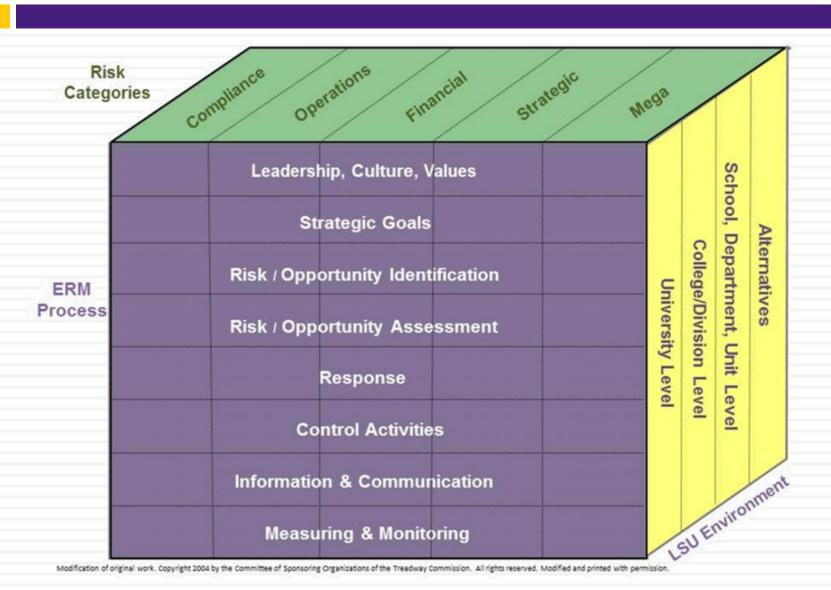
Policies, procedures, and practices involved in identification, analysis, assessment, control, and avoidance, minimization, or elimination of unacceptable risks.

Enterprise Risk Management

Is a coordinated approach to assessing and responding to all risks that affect the achievement of an organization's objectives. Includes both upside and downside risks.

Enterprise Risk Management

Integrated Framework



Insurance

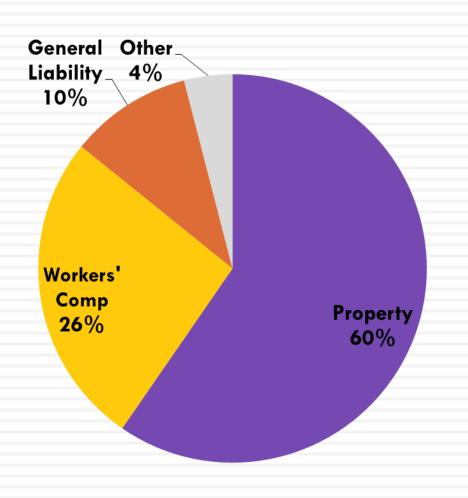
Auto Liability

Property

Student Trip Travel

Workers' Compensation

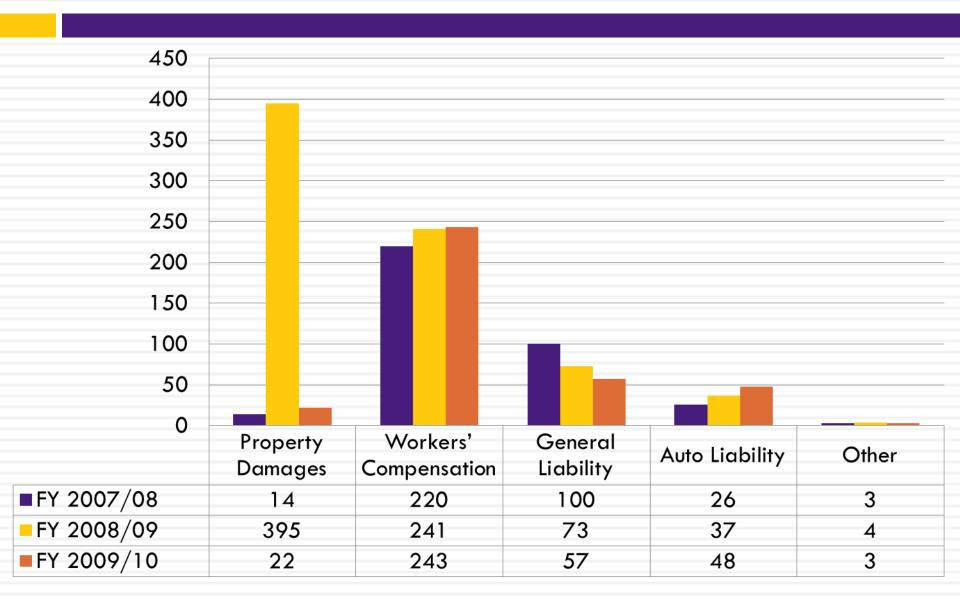
Insurance Costs



FY 2010-2011 Premiums \$13.5 Million

5% Discount
-\$483,746
Loss Prevention
Audit

Insurance Claims



State Office of Risk Management



- Contracting of State ORM services began in 2010
 with all lines of coverage to be completed by 2014
- Has not affected the claims process
- We do not anticipate any major changes



Auto Liability

Auto Coverage

University

- \$1,000 Deductible
- DA-2041 Required
- Two Estimates

Rentals

- \$1,000 Deductible
- DA-2041 Required
- Rental Agreement
- Itemized Invoice
- Proof of Payment

enterprise

- In-State Rentals
- No Deductible
- DA-2041 Required
- Rental Agreement

Personal

- Collision Only
- Up to \$1,000Deductiblereimbursement
- □ DA-2041 Required
- Travel Authorization
- Proof of Repairs (must show deductible)
- Proof of Insurance

Drivers must:

- complete <u>annual</u> driving history form (DA-2054)
- take on-line driver safety class every 3 Years
- possess a valid U.S. driver's license
- be an employee or student worker

Students are Not authorized to drive university owned/rented vehicles

Drivers must:

report traffic violations to department/supervisor

pay any and all traffic fines







Property Coverage

Property Coverage

- Property deductible \$1,000 (paid by department)
- Settlement is based on repair/replacement cost, less \$1,000 deductible and depreciation
- As of July 1, 2010 wages (overtime included) of state
 employees used for property repairs are not compensable.

Reporting Building and Content Losses

- Required Info
 - Date
 - Time
 - Location (bldg/rm#)
 - Police Report and Pictures if Available
 - Cause of Damage

- Property Info
 - Date of Purchase
 - State Property Tag or Equipment Inventory Sheet
 - Itemized list of supplies/parts/rentals
 - Proof of Payment



Student Trip Travel Insurance

Student Trip Travel Insurance

- Provides coverage for students/participants
- While participating in approved field trips
- \$.08 per student/per day
 - Injury coverage only (illness excluded e.g. flu)
 - □ Up to \$2,500
- Employees including student workers <u>participating</u>
 <u>as part of their job requirements</u> are covered under workers' compensation. (trip travel not needed)



Workers' Compensation

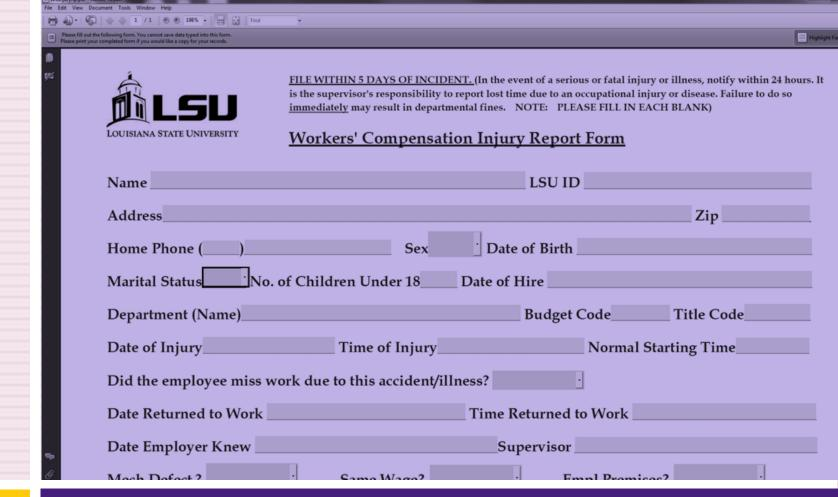
Coverage

- Covers all University employees injured during the course and scope of their work.
 - Medical Treatment
 - Prescriptions
 - Lost Time $(66^{2/3}\%)$ up to maximum
- No out of pocket expenses for employees

Claim Reporting Process

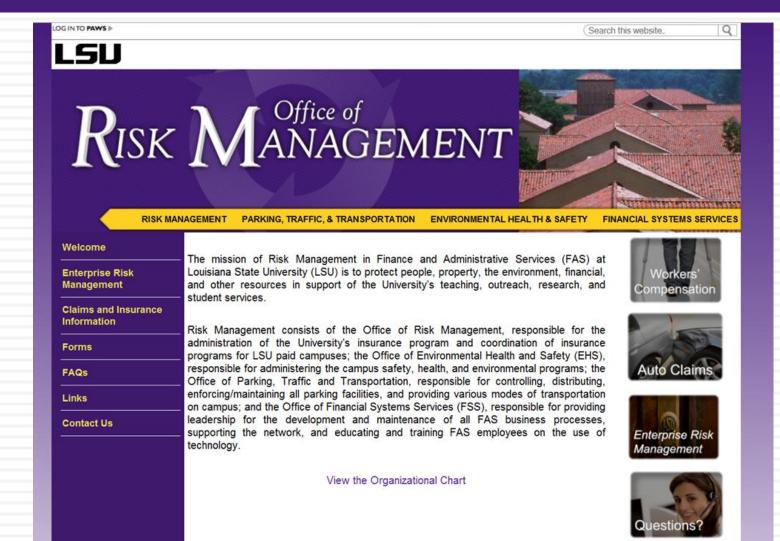


Employees should <u>not</u> file a claim with their personal health insurance



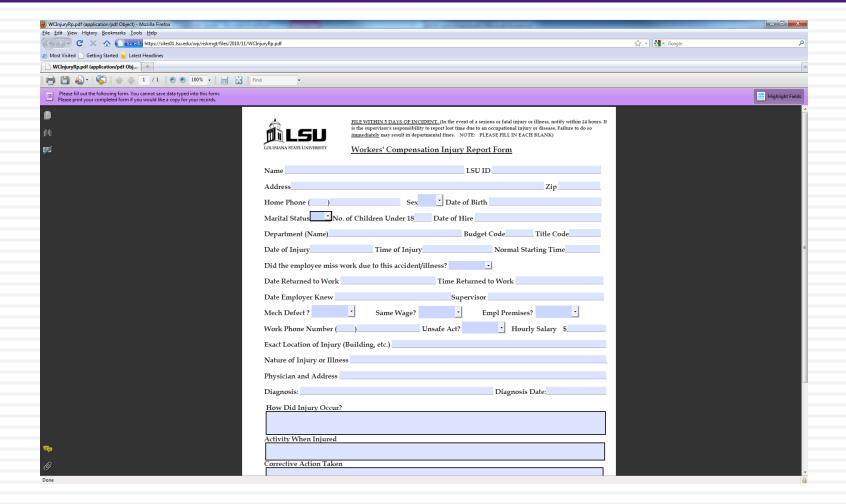
Website and On-line Forms

Website: lsu.edu/riskmgt



On-line Forms

- Property Claims
- Hold Harmless Agreement
- General Liability Claim
- General Liability Loss Notice
- Mileage Expense Record
- Trip Travel Request
- Trip Travel Student Listing
- Workers' Compensation Injury Report
- Workers' Compensation Worksheet



Questions

Office of Risk Management

Fran Guerin fran1@lsu.edu 578-3297